

TECHNICAL DATA SHEET

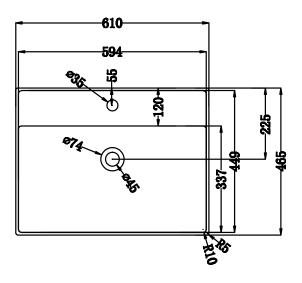
Range: Furniture

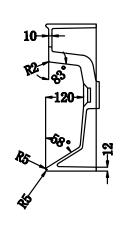
Type: Solid Surface 1 Taphole Basin

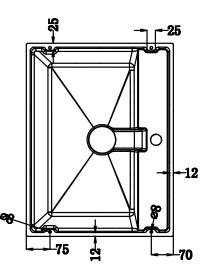
Code: VB411 VB412

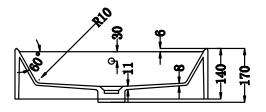
Version/Date: v1 05/24

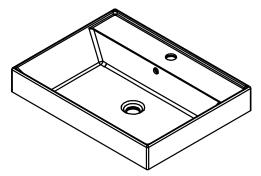












VB411

Guarantee/Aftercare: During installation extra care must be taken to avoid damaging the fittings. We provide a guarantee against faulty manufacture or materials (excluding serviceable parts), providing they have been installed, cared for and used in accordance with our instructions and good plumbing practice. We recommend that all brassware is installed to allow access to serviceable parts as we cannot accept responsibility in the event that access is required.

Finishes:



White



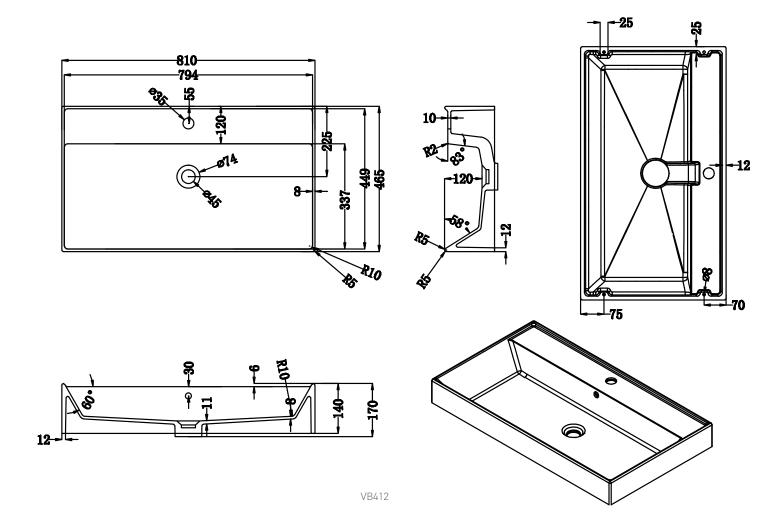
TECHNICAL DATA SHEET

Range: Furniture - Sharp

Type: Solid Surface 1 Taphole Basin

Code: VB411 VB412

Version/Date: v1 05/24



<u>Guarantee/Aftercare:</u> During installation extra care must be taken to avoid damaging the fittings. We provide a guarantee against faulty manufacture or materials (excluding serviceable parts), providing they have been installed, cared for and used in accordance with our instructions and good plumbing practice. We recommend that all brassware is installed to allow access to serviceable parts as we cannot accept responsibility in the event that access is required.

Finishes:

White